ProSAFE® Intelligent Edge Managed Switches

Data Sheet

M4100 series



The NETGEAR® Intelligent Edge M4100 series consists of 12 fully managed switches, ranging from 8-port Fast Ethernet to 50-port Gigabit Ethernet. They are ideal for all organizations considering reliable, affordable and simple access layer switching with CLI, advanced scripting capabilities and Layer 3 routing.

As a cost-effective component of converged voice, video and data networking solutions, NETGEAR M4100 series delivers a secure edge in commercial buildings and campus LAN environments: PoE (802.3af) and PoE+ (802.3at) versions of M4100 series are perfect for Wireless access points, IP telephony and IP surveillance deployments.

Highlights

Layer 2+ with static routing

- M4100 series comes with Port-based/ VLAN-based/Subnet-based "static routing" Layer 2+ versions
- L3 fixed routes to the next hop towards the destination network are added to the routing table
- L3 routing is wire-speed in M4100 series hardware with 64 static routes (IPv4)

Engineered for convergence

- Automatic multi-vendor Voice over IP prioritization based on SIP, H323 and SCCP protocols
- Voice VLAN and LLDP-MED for automatic IP phones QoS and VLAN configuration
- Advanced classifier-based hardware for L2, L3, L4 security and prioritization
- Advanced Multicast filtering with IGMP and MLD snooping and querier modes

High-value performance and IPv6 ready

- 16K MAC addresses; up to 100Gbps switching fabric; 9K jumbo frames; Green Ethernet
- IPv4/IPv6 ingress traffic filtering (ACLs) and prioritization (QoS DiffServ)

High availability and PoE/PoE+ full power capability

- Redundant power supply option for uninterruptible operation (RPS)
- External power supply option for PoE and PoE+ full power applications (EPS up to 1,440W)

Industry standard management

- Industry standard command line interface (CLI)
- Fully functional NETGEAR web interface (GUI)

Industry leading warranty

- NETGEAR M4100 series is backed by NETGEAR ProSAFE Lifetime Hardware Warranty†
- Also included ProSupport Lifetime 24x7 Advanced Technical Support*
- Also included 3-Year Next Business Day Onsite Hardware Replacement**

Page 2 - 4 Models at a glance Page 5 Product brief

Page 6 - 9 Modern access layer features highlights
Page 10 - 11 Target application and why M4100 series

Page 12 - 15 Accessories and modules

Page 16 - 36 Technical specifications and ordering information



ProSAFE® Intelligent Edge Managed Switches

Data Sheet

M4100 series

Hardware at a Glance

			FRC	DNT					REAR			
Model Name	Form Factor	10/100 Base-T RJ45 ports	10/100/ 1000 Base-T RJ45 ports	100/ 1000X Fiber SFP ports	PoE 802.3af PoE+ 802.3at	Storage (image, config)	Power Supply/ Powered by PoE	RPS (connec- tor)	PoE budget (PSU/ Pass through)	PoE budget (with EPS)	Man- age- ment console	Model number
M4100-D10-POE	Desktop	8	2	2 (shared)	8 PoE 802.3af		External/ No	-	66W	-		FSM5210P
M4100-26-POE	Rack mount	24	2	2 (shared)	24 PoE 802.3af	_	Internal/ No	1 (RPS)	380W	-		FSM7226P
M4100-50-POE	Rack mount	48	2	2 (shared)	48 PoE 802.3af		Internal/ No	1 (RPS or EPS)	380W	Up to 740W (EPS)		FSM7250P
M4100-D12G	Desktop	-	12	2 (shared)	-		External/ Yes	PD mode	-	-		GSM5212
M4100-D12G-P0E+	Desktop	-	12	4 (shared)	10 PoE+ 802.3at	-	Internal/ Yes	PD mode	120W/ 25W	-		GSM5212P v1h2
M4100-12GF	Rack mount	-	12	12 (shared)	4 PoE+ 802.3at	-	Internal/ No	1 (RPS)	150W	-	1 x RS232	GSM7212F v1h2
M4100-12G-POE+	Rack mount	-	12	4 (shared)	12 PoE+ 802.3at	1 x USB	Internal/ No	1 (RPS)	380W	-	DB9, 1 x Mini-USB	GSM7212P v1h2
M4100-26G	Rack mount	-	26	4 (shared)	-	-	Internal/ No	1 (RPS)	-	-	(select- able)	GSM7224 v2h2
M4100-50G	Rack mount	-	50	4 (shared)	-	-	Internal/ No	1 (RPS)	-	-		GSM7248 v2h2
M4100-26G-POE	Rack mount	-	26	4 (shared)	24 PoE 802.3af		Internal/ No	1 (RPS or EPS)	192W	Up to 380W (EPS)		GSM7226LP
M4100-24G-POE+	Rack mount	-	24	4 (shared)	24 PoE+ 802.3at		Internal/ No	1 (RPS or EPS)	380W	Up to 720W (EPS)		GSM7224P v1h2
M4100-50G-POE+	Rack mount	-	50	4 (shared)	48 PoE+ 802.3at		Internal/ No	1 (RPS or EPS)	380W	Up to 1,440W (EPS)		GSM7248P





ProSAFE® Intelligent Edge Managed Switches

Data Sheet

M4100 series

Hardware at a Glance



M4100-D10-POE is a desktop 8 x 100Base-T PoE version, Layer 2+

- · 2 Gigabit ports with 2 shared SFP
- · External PSU, fanless
- · 66W budget



M4100-26-POE is a 24 x 100Base-T PoE version, Layer 2+

- · 2 Gigabit ports with 2 shared SFP
- Internal PSU with RPS
- 380W budget



M4100-50-POE is a 48 x 100Base-T PoE version, Layer 2+

- 2 Gigabit ports with 2 shared SFP
- · Internal PSU with RPS/EPS
- 380W budget and up to 720W with EPS

Powered by PoE



M4100-D12G is a desktop 12 x 1000Base-T version, Layer 2+

- 2 shared SFP
- External PSU; fanless
- · Can be powered by PoE+



M4100-12GF is a 12 x SFP version for aggregation, Layer 2+

- · 12 shared 1000Base-T
- · Internal PSU with RPS
- 4 ports PoE+ with 150W budget



M4100-12G-POE+ is a 12 x 1000Base-T PoE+ version, Layer 2+

- 4 shared SFP
- · Internal PSU with RPS
- · 380W budget

PoE "passthrough" technology



M4100-D12G-POE+ is a desktop 12 x 1000Base-T version, Layer 2+

- 4 shared SFP; 2 ports PoE+ "in" and 10 ports PoE+ "out"
- Internal PSU with low acoustics; 120W budget
- Can be powered by PoE+ and redistribute 25W PoE budget



M4100-26G is a 26 x 1000Base-T version, Layer 2+

- 4 shared SFP
- Internal PSU with RPS



M4100-50G is a 50 x 1000Base-T version, Layer 2+

- 4 shared SFP
- Internal PSU with RPS



M4100-26G-POE is a 24 x 1000Base-T PoE version, Layer 2+

- 2 x 1000Base-T and 4 shared SFP
- Internal PSU with RPS/EPS
- 192W budget and up to 380W with EPS



M4100-24G-POE+ is a 24 x 1000Base-T PoE+ version, Layer 2+ $\,$

- 4 shared SFP
- Internal PSU with RPS/EPS
- 380W budget and up to 720W with EPS



M4100-50G-POE+ is a 48 x 1000Base-T PoE+ version, Layer 2+

- · 2 x 1000Base-T and 4 shared SFP
- Internal PSU with RPS/EPS
- 380W budget and up to 1,440W with EPS

ProSAFE® Intelligent Edge Managed Switches

Data Sheet

M4100 series

Software at a Glance

	LAYER 2+ PACKAGE								
Model Name	Management	IPv4/IPv6 ACL and QoS, DiffServ	IPv4/IPv6 Multicast Filtering	Auto-VoIP	Green Ethernet	VLANs	Convergence	IPv4 Unicast Static Routing	Model Number
M4100 series	Web GUI: HTTPs; CLI: Telnet, SSH; SNMP	L2, L3, L4, ingress 1 Kbps	IGMP and MLD Snooping, IGMP and MLD Querier, MVR	Yes	EEE (802.3az) or Energy Detect Mode	Static, Dynamic, Voice, MAC, Subnet, Protocol-based, QoQ, Private VLANs	LLDP-MED, RADIUS, 802.1X, timer	Yes (Port-based, Subnet, VLANs, Loopback)	all models

Performance at a Glance

	TABLE SIZE									
Model Name	Packet buffer	CPU	ACLs	MAC address table ARP/NDP table VLANs DHCP server	Fabric	Latency	Static Routes IP interfaces	Multicast IGMP Group membership	sFlow	Model number
M4100 series all models	12 Mb	600Mhz 128M RAM 32M Flash	50 ACLs 512 rules (ingress)	16K MAC 512 ARP/NDP VLANs: 1K DHCP: 16 pools 1,024 max leases	Up to 100Gbps all models line-rate	1G <3.91 μs 100M <10.194 μs	64 static routes 64 IP interfaces IPv4	1K	32 samplers 52 pollers 8 receivers	all models





ProSAFE® Intelligent Edge Managed Switches

Data Sheet

Product Brief
M4100 series

The Intelligent Edge M4100 series switches are NETGEAR fully managed switches for 100M/1G access layer in SMB, Small Enterprise and Campus networks. The M4100 series delivers the best combination of performance, security and convergence at a high-value price point—unlike competitive, entry-level "SMB" solutions. Redundant power supply options (RPS), full PoE+ external power supply options (EPS), Private VLANs, LLDP-MED and MVR take a scalable, future-proof approach to delivering network services for Wireless access points, IP phones and IP cameras infrastructures.

NETGEAR Intelligent Edge M4100 series key features:

- · Broad portfolio of access layer solutions, ranging from 8 ports Fast Ethernet to 50 ports Gigabit Ethernet
- 802.3af PoE and 802.3at PoE+ best fit, ranging from 66W to 1,440W power budget per switch
- IPv4 routing in Layer 2+ package (L3 static routing) with IPv4/IPv6 ACLs and QoS
- · High value L2/L3 tables with 16K MAC, 512 ARP/NDP, 9K jumbo frames, 1K VLANs, 64 static L3 routes
- · Redundant power supply option for uninterruptible operation (RPS)
- External power supply option for PoE and PoE+ full-power applications (EPS)
- Green Ethernet compliance for maximum power efficiency

NETGEAR Intelligent Edge M4100 series software features:

- Automatic multi-vendor Voice over IP prioritization based on SIP, H323 and SCCP protocol detection
- $\boldsymbol{\cdot}$ Voice VLAN and LLDP-MED $\,$ for automatic IP phones QoS and VLAN configuration
- IPv4/IPv6 Multicast filtering with IGMP and MLD snooping, Querier mode and MVR for simplified video deployments
- · Advanced classifier-based hardware implementation for L2 (MAC), L3 (IP) and L4 (UDP/TCP transport ports) inbound security and prioritization

NETGEAR Intelligent Edge M4100 series link aggregation and channeling features:

- Flexible Port-Channel/LAG (802.3ad) implementation for maximum compatibility, fault tolerance and load sharing with any type of Ethernet channeling
- Including static (selectable hashing algorithms) or dynamic LAGs (LACP)

NETGEAR Intelligent Edge M4100 series management features:

- · DHCP/BootP innovative auto-installation including firmware and configuration file upload automation
- Industry standard SNMP, RMON, MIB, LLDP, AAA and sFlow implementation
- Selectable serial RS232 DB9 and Mini-USB port for management console
- Standard USB port for local storage, configuration or image files
- Dual firmware image and configuration file for updates with minimum service interruption
- · Industry standard command line interface (CLI) for IT admins used to other vendors commands
- Fully functional Web console (GUI) for IT admins who prefer an easy to use graphical interface

NETGEAR Intelligent Edge M4100 series warranty and support:

- · NETGEAR ProSAFE Lifetime Hardware Warranty†
- Included ProSupport Lifetime 24x7 Advanced Technical Support*
- Included 3-Year Next Business Day Onsite Hardware Replacement**





ProSAFE® Intelligent Edge Managed Switches

Data Sheet

M4100 series

Modern access layer features highlights

M4100 series models are built upon L3 hardware	M4100 series uses latest generation silicon low-power 40-nanometer technology				
platform while Layer 2+ software package allows for better budget optimization	M4100 series L2 and L3 switching features (access control list, classification, filtering, IPv4 routing) are performed in hardware at interface line rate for voice, video, and data convergence				
M4100 series Layer 2+ software package provides straight forward IP static routing capabilities for	• Fast Ethernet 802.3af PoE: M4100-D10-POE (8 ports desktop); M4100-26-POE (24 ports); M4100-50-POE (48 ports)				
physical interfaces, VLANs and subnets	• Gigabit: M4100-D12G (12 ports desktop); M4100-12GF (12 ports Fiber); M4100-26G (26 ports); M4100-50G (50 ports)				
	• Gigabit 802.3af PoE: M4100-26G-POE (24 ports)				
	• Gigabit 802.3at PoE+: M4100-D12G-POE+ (12 ports desktop); M4100-12G-POE+ (12 ports); M4100-24G-POE+ (24 ports); M4100-50G-POE+ (48 ports)				
	 At the edge of campus networks or in the server room, static routes are often preferred for simplicity (L3 fixed routes to the next hop towards the destination network are manually added to the routing table without any impact on performance because L3 routing is wire-speed in M4100 series hardware 				
High-value switching performance					
16K MAC address table, 1K concurrent VLANs and 64	static routes for SMB and small enterprise access layers				
80 PLUS certified power supplies for energy high efficient	ency				
Green Ethernet with Energy Efficient Ethernet (EEE) defined by IEEE 802.3az Energy Efficient Ethernet Task Force	• M4100-D12G; M4100-26G; M4100-50G; M4100-26G-POE; M4100-50G-POE+				
Green Ethernet with Energy Detect Mode (unused ports automatic power off)	• M4100-D10-POE; M4100-26-POE; M4100-50-POE; M4100-D12G-POE+; M4100-12GF; M4100-12G-POE+; M4100-24G-POE+				
Increased packet buffering with up to 12 Mb dynamica	ally shared accross all interfaces for most intensive virtualization applications				
Low latency at all network speeds					
Jumbo frames support of up to 9Kb accelerating storage	ge performance for backup and cloud applications				
Ease of deployment					
Placement outside the wiring closet (conference rooms, offices, class rooms, sales floor in retail stores, etc)	For secure deployment in open areas , desktop versions come with a Wall Mount Kit with four brackets M4100-D10-POE (FSM5210P) M4100-D12G (GSM5212)				
	• M4100-D12G-POE+ (GSM5212P)				
	As an option, a Rack Mount Kit is orderable (420–10043–01)				

ProSAFE® Intelligent Edge Managed Switches

Data Sheet

M4100 series

Modern access layer features highlights

Select desktop versions also come with a set of strong magnets for mounting on any metal surface • M4100-D10-POE (FSM5210P)

• M4100-D12G (GS

(GSM5212)





Installing M4100 desktop series using Magnets

Automatic configuration with DHCP and BootP Auto Install eases large deployments with a scalable configuration files management capability, mapping IP addresses and host names and providing individual configuration files to multiple switches as soon as they are initialized on the network

Both the Switch Serial Number and Switch primary MAC address are reported by a simple "show" command in the CLI - facilitating discovery and remote configuration operations

Automatic Voice over IP prioritization with Auto-VoIP simplifies most complex multi-vendor IP telephones deployments either based on protocols (SIP, H323 and SCCP) or on OUI bytes (default database and user-based OUIs) in the phone source MAC address; providing the best class of service to VoIP streams (both data and signaling) over other ordinary traffic by classifying traffic, and enabling correct egress queue configuration

An associated Voice VLAN can be easily configured with Auto-VoIP for further traffic isolation

When deployed IP phones are LLDP-MED compliant, the Voice VLAN will use LLDP-MED to pass on the VLAN ID, 802.1P priority and DSCP values to the IP phones, accelerating convergent deployments

Versatile connectivity including "PoE Passthrough"

IEEE 802.3af Power over Ethernet (PoE) provides up to 15.4W per port (M4100-D10-POE; M4100-26-POE; M4100-50-POE; M4100-26G-POE)

IEEE 802.3at Power over Ethernet Plus (PoE+) provides up to 30W per port (M4100-D12G-POE+; M4100-12G-POE+; M4100-24G-POE+; M4100-50G-POE+)

Desktop versions can be powered by upstream PoE+ switch using their Port-1 (PD, PoE+ 30W): M4100-D12G and M4100-D12G-POE+

M4100-D12G-POE+ can even redistribute PoE power from the upstream PoE+ switch to VoIP phones or other devices in meeting rooms, retail sales floors or other challenging environments without outlet

Both IEEE 802.3at Layer 2 LLDP method and 802.3at 2-event classification methods are supported for compatibility with all PoE+ PD devices

Automatic MDIX and Auto-negotiation on all ports select the right transmission modes (half or full duplex) as well as data transmission for crossover or straight-through cables dynamically for the admin

100Mbps backward compatiblity on all SFP ports

IPv6 support with multicasting (MLD for IPv6 filtering), ACLs and QoS $\,$

Tier 1 availability

Rapid Spanning Tree (RSTP) and Multiple Spanning Tree (MSTP) allow for rapid transitionning of the ports to the Forwarding state and the suppression of Topology Change Notification

IP address conflict detection performed by the embedded DHCP server prevents accidental IP address duplicates from perturbing the overall network stability

Power redundancy for higher availability when mission critical, including hot-swap PSUs and Fans

Ease of management and control

Dual firmware image and dual configuration file for transparent firmware updates/configuration changes with minimum service interruption

Flexible Port-Channel /LAG (802.3ad) implementation for maximum compatibility, fault tolerance and load sharing with any type of Ethernet channeling from other vendors switch, server or storage devices conforming to IEEE 802.3ad – including static (selectable hashing algorithms) or dynamic LAGs (highly tunable LACP Link Aggregation Control Protocol)

ProSAFE® Intelligent Edge Managed Switches

Data Sheet

M4100 series

Modern access layer features highlights

Port names feature allows for descriptive names on all interfaces and better clarity in real word admin daily tasks

Loopback interfaces management for routing protocols administration

Private VLANs and local Proxy ARP help reduce broadcast with added security

Management VLAN ID is user selectable for best convenience

Industry-standard VLAN management in the command line interface (CLI) for all common operations such as VLAN creation; VLAN names; VLAN "make static" for dynamically created VLAN by GRVP registration; VLAN trunking; VLAN participation as well as VLAN ID (PVID) and VLAN tagging for one interface, a group of interfaces or all interfaces at once

System defaults automatically set per-port broadcast, multicast, and unicast storm control for typical, robust protection against DoS attacks and faulty clients which can, with BYOD, often create network and performance issues

IP Telephony administration is simplified with consistent Voice VLAN capabilities per the industry standards and automatic functions associated

Comprehensive set of "system utilities" and "Clear" commands help troubleshoot connectivity issues and restore various configurations to their factory defaults for maximum admin efficiency: traceroute (to discover the routes that packets actually take when traveling on a hop-by-hop basis and with a synchronous response when initiated from the CLI), clear dynamically learned MAC addresses, counters, IGMP snooping table entries from the Multicast forwarding database etc.

All major centralized software distribution platforms are supported for central software upgrades and configuration files management (HTTP, TFTP), including in highly secured versions (HTTPS, SFTP, SCP)

Simple Network Time Protocol (SNTP) can be used to synchronize network resources and for adaptation of NTP, and can provide synchronized network timestamp either in broadcast or unicast mode (SNTP client implemented over UDP – port 123)

Embedded RMON (4 groups) and sFlow agents permit external network traffic analysis

Engineered for convergence

Audio (Voice over IP) and Video (multicasting) comprehensive switching, filtering, routing and prioritization

Auto-VoIP, Voice VLAN and LLDP-MED support for IP phones QoS and VLAN configuration

IGMP Snooping for IPv4, MLD Snooping for IPv6 and Querier mode facilitate fast receivers joins and leaves for multicast streams and ensure multicast traffic only reaches interested receivers without the need of a Multicast router

Multicast VLAN Registration (MVR) uses a dedicated Multicast VLAN to forward multicast streams and avoid duplication for clients in different VLANs

Schedule enablement

Enterprise security

Traffic control MAC Filter and Port Security help restrict the traffic allowed into and out of specified ports or interfaces in the system in order to increase overall security and block MAC address flooding issues

DHCP Snooping monitors DHCP traffic between DHCP clients and DHCP servers to filter harmful DHCP message and builds a bindings database of (MAC address, IP address, VLAN ID, port) tuples that are considered authorized in order to prevent DHCP server spoofing attacks

IP source guard and Dynamic ARP Inspection use the DHCP snooping bindings database per port and per VLAN to drop incoming packets that do not match any binding and to enforce source IP / MAC addresses for malicious users traffic elimination

Layer 2/Layer 3-v4/Layer 3-v6/Layer 4 Access Control Lists (ACLs) can be binded to ports, Layer 2 interfaces, VLANs and LAGs (Link Aggregation Groups or Port channel) for fast unauthorized data prevention and right granularity

Bridge protocol data unit (BPDU) Guard allows the network administrator to enforce the Spanning Tree (STP) domain borders and keep the active topology consistent and predictable – unauthorized devices or switches behind the edge ports that have BPDU enabled will not be able to influence the overall STP topology by creating loops

Spanning Tree Root Guard (STRG) enforces the Layer 2 network topology by preventing rogue root bridges potential issues when for instance, unauthorized or unexpected new equipment in the network may accidentally become a root bridge for a given VLAN

ProSAFE® Intelligent Edge Managed Switches

Data Sheet

M4100 series

Modern access layer features highlights

Dyna	mic 802.1x VLAN assignment mode, including
Dyna	mic VLAN creation mode and Guest VLAN/
Unau	thenticated VLAN are supported for rigorous user
and e	equipment RADIUS policy server enforcement

- Up to 48 clients (802.1x) per port are supported, including the authentication of the users domain, in
 order to facilitate convergent deployments: for instance when IP phones connect PCs on their bridge, IP
 phones and PCs can authenticate on the same switch port but under different VLAN assignment policies
 (Voice VLAN versus data VLAN)
- 802.1x MAC Address Authentication Bypass (MAB) is an alternative method for non-Radius clients
- · A list of authorized MAC addresses of client NICs is maintained on the RADIUS server for MAB purpose
- · MAB can be configured on a per-port basis on the switch
- MAB initiates only after the dot1x authentication process times out, and only when clients don't respond
 to any of the EAPOL packets sent by the switch
- When 802.1x unaware clients try to connect, the switch sends the MAC address of each client to the authentication server
- · The RADIUS server checks the MAC address of the client NIC against the list of authorized addresses
- The RADIUS server returns the access policy and VLAN assignment to the switch for each client

Double VLANs (DVLAN - QoQ) pass traffic from one customer domain to another through the "metro core" in a multi-tenancy environment: customer VLAN IDs are preserved and a service provider VLAN ID is added to the traffic so the traffic can pass the metro core in a simple, secure manner

Private VLANs (with Primary VLAN, Isolated VLAN, Community VLAN, Promiscuous port, Host port, Trunks) provide Layer 2 isolation between ports that share the same broadcast domain, allowing a VLAN broadcast domain to be partitioned into smaller point-to-multipoint subdomains across switches in the same Layer 2 network

- Private VLANs are useful in DMZ when servers are not supposed to communicate with each other but need to communicate with a router; they remove the need for more complex port-based VLANs with respective IP interface/subnets and associated L3 routing
- Another Private VLANs typical application are carrier-class deployments when users shouldn't see, snoop or attack other users' traffic

Secure Shell (SSH) and SNMPv3 (with or without MD5 or SHA authentication) ensure SNMP and Telnet sessions are secured

TACACS+ and RADIUS enhanced administrator management provides strict "Login" and "Enable" authentication enforcement for the switch configuration, based on latest industry standards: exec authorization using TACACS+ or RADIUS; command authorization using TACACS+ and RADIUS Server; user exec accounting for HTTP and HTTPS using TACACS+ or RADIUS; and authentication based on user domain in addition to user ID and password

Superior quality of service

Advanced classifier-based hardware implementation for Layer 2 (MAC), Layer 3 (IP) and Layer 4 (UDP/TCP transport ports) prioritization

8 queues for priorities and various QoS policies based on 802.1p (CoS) and DiffServ can be applied to interfaces and VLANs

Advanced rate limiting down to 1 Kbps granularity and mininum-guaranteed bandwidth can be associated with ACLs for best granularity

Automatic Voice over IP prioritization with Auto-VoIP

Flow Control

802.3x Flow Control implementation per IEEE 802.3 Annex 31 B specifications with Symmetric flow control, Asymmetric flow control or No flow control Asymmetric flow control allows the switch to respond to received PAUSE frames, but the ports cannot generate PAUSE frames

Symmetric flow control allows the switch to both respond to, and generate MAC control PAUSE frames

Allows traffic from one device to be throttled for a specified period of time: a device that wishes to inhibit transmission of data frames from another device on the LAN transmits a PAUSE frame





ProSAFE® Intelligent Edge Managed Switches

Data Sheet

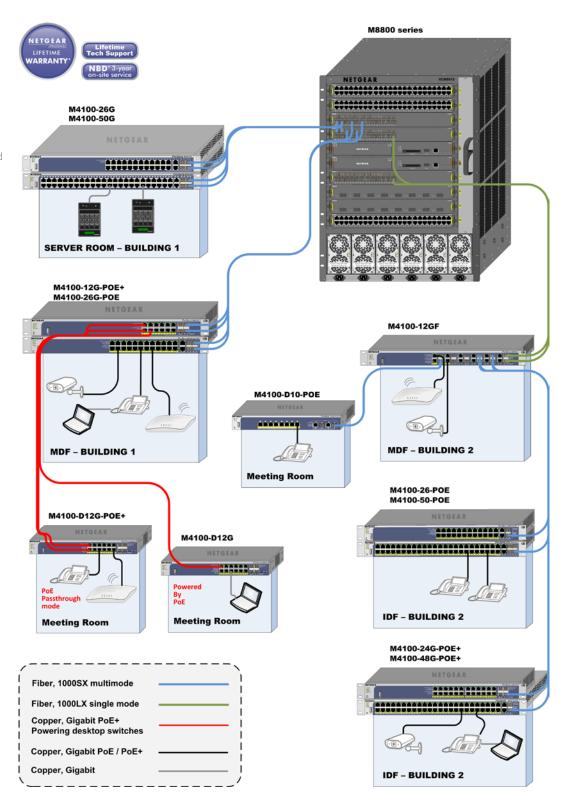
M4100 series

Target Application

Why M4100 series for the edge of small enterprise networks?

Because the M4100 series offers up to 3x better value:

- Combining superior resiliency and advanced security, NETGEAR Intelligent Edge managed switches feature comprehensive Layer 2, Lite Layer 3 and Layer 4 switching; including fiber aggregation capabilities. Unlike other 'cost conscious' products from competitors, the NETGEAR Intelligent Edge series has been designed from the ground up for organizations requiring intelligence at the network edge.
- Affordable and reliable, these access layer switches win as a proficient component of secure, converged voice, video and data networking solutions.



ProSAFE® Intelligent Edge Managed Switches

Data Sheet

M4100 series

Three Reasons to Get Started Today with the NETGEAR M4100 series

1. Versatile, Protected and Expendable Power

The M4100 series are the first affordable managed switches with both redundant and external power supply capabilities – key for critical applications such as VoIP, IP surveillance and Wireless access points. PoE devices gobble increasing amounts of PoE power, yet existing SMB switching solutions from other vendors don't scale to full power. Although most servers in SMB networks have dual power supplies, switches in SMB networks have not – until now.

Select desktop switches in the M4100 series can be powered by PoE as a cost-effective solution when there is no existing electrical wiring or power outlets, as the switch can draw power directly from the wiring closet. The flexibility of a PoE switch is also convenient for meeting rooms and open spaces where visible electrical wiring is unsightly or impractical. One PoE+ downlink (30W) from the upstream switch is sufficient for the standard operation of the M4100-D12G and M4100-D12G-POE+ switches. This also increases resiliency for critical installations: the Power over Ethernet PD connection on these switches also doubles as a redundant power supply (RPS) should the switch be locally powered.

Innovative PoE passthrough technology even lets M4100-D12G-POE+ power local PoE PD devices - redistributing PoE budget from the upstream switch. Up to 25W of power can be available for local PD devices - extending the reach of PoE deployments beyond the 100-meter or 328-feet bar: the M4100-D12G-POE+ can function as a "PoE repeater" for powering remote IP cameras, Wireless access points, etc.

For all other rackmount Power over Ethernet models in the NETGEAR Intelligent Edge M4100 series, in addition to their built-in PSU providing more PoE power than competitive solutions at a similar price point, the NETGEAR Intelligent Edge M4100 series is the only one allowing for an additional PoE power "upgrade" via external power supply; immediately or at later times.

Short story, all rackmount switches in the NETGEAR M4100 series are either PoE Full Power capable already or PoE Full Power capable when drawing external power from the RPS4000. All 24-port and 48-port models can scale up to 802.3af PoE full power or 802.3at PoE+ full power simultaneously for all ports. This is real investment protection.

2. Security and Control

Enhanced security includes network access control and isolation for improved convergence of voice, video and data: dynamic 802.1x VLAN assignment mode, including Dynamic VLAN creation mode and Guest VLAN / Unauthenticated VLAN are supported for rigorous user and equipment policy enforcement from a RADIUS server. The RADIUS server can also be the Network Policy Server (NPS) in Microsoft® Windows Server™ 2008 or 2012, when in an Active Directory domain.

Up to 48 clients (802.1x) per port are supported, including the authentication of a user's domain, in order to facilitate convergent deployments. When IP phones connect PCs on their bridge, IP phones and PCs authenticate on the same switch port but under different VLAN assignment policies (Voice VLAN versus data VLAN) – providing administrators with greater flexibility during deployment and policy enforcement.

For 802.1x unaware clients, 802.1x MAC Address Authentication Bypass (MAB) is a great alternative: when 802.1x unaware clients try to connect, the switch sends their MAC addresses to the authentication server. When checked, the RADIUS server returns the access policy and VLAN assignment to the switch for each client.

Enhanced security also includes better network isolation with Private VLANs, providing Layer 2 isolation between ports that share the same broadcast domain. A VLAN broadcast domain can be partitioned into smaller point-to-multipoint subdomains across switches in the same Layer 2 network. This is useful for IP camera deployments, or in the DMZ when servers are not supposed to communicate with each other but need to communicate with a router. Private VLANs remove the need for more complex port-based VLANs with respective IP interface/ subnets and associated L3 routing.

3. Reliability

Learn how the NETGEAR M4100 series delivers more for less: all models provide much longer MTBF (average lifetime) thanks to better/higher quality components and circuitry.

For instance, the desktop 8-port PoE Fast Ethernet M4100-D10-POE (FSM5210P) is predicted to have an average mean time between failure of 579,985 hours, or 66 years at an ambient standard 25°C temperature (77°F). The rackmount 24-port PoE Gigabit Ethernet M4100-26G-POE (GSM7226LP) is to predicted to have an average mean time between failure of 437,199 hours, more than 49 years. This is nearly double the reliability of the closest competitive solutions in this price band.

Conclusion

The M4100 series delivers an unbeatable combination of performance, security and convergence for voice, video and data networking solutions.

Due to the wide adoption of virtualization, the convergence of voice, video, and data and the rapid proliferation of bandwidth-intensive applications, small and mid-sized businesses, hospitals and schools today have security, control and reliability needs similar to those of large enterprises. For approximately the same price as low-end solutions currently on the market aimed at SMBs, NETGEAR is offering highend features that have so far been reserved only for enterprise-class offerings available at double or triple the price point.

ProSAFE® Intelligent Edge Managed Switches

Data Sheet

M4100 series


Accessories

RPS4000 RPS/EPS unit for up to 4 concurrent switches

Ordering information

- · Americas, Europe: RPS4000-100NES
- · Asia Pacific: RPS4000-100AJS
- · Warranty: 5 years

- RPS mode: provide power backup for up to four switches concurrently
- With same level of protection as with four dedicated, "one-to-one" RPS units
- EPS mode: provide supplemental PoE power up to four switches concurrently
- Up to 2,880W shared PoE+ budget
- When in EPS mode, RPS4000 supersedes each switch main PSU
- Switch main PSU system power reverts to redundant power supply (RPS) function



Front view

- RPS4000 is 1RU unit with four (4) empty slots
- · Power modules (APS1000W) are sold separately
- · APS1000W requirement depends on RPS, EPS, PoE application

Rear view

- Four (4) embedded RPS connectors
- · Switch selectors for RPS/EPS power modes
- · Switch selectors for power modules two-by-two bridging

Included:

- Four (4) RPS cables 60cm each (~2 ft)
- · Rack mount kit
- Power cord

The RPS4000 RPS/EPS unit supports the following key features:

- The RPS4000 can be connected to a maximum of four switches (any combination of M5300 series switches is supported) using RPS switch connectors and RPS cables
- The RPS4000 provides protection against electrical issues such as high-voltage (input, output) or short circuits for maximum security
- The RPS4000 can accommodate up to four hot-swap APS1000W power modules
- Either one, two, three or four APS1000W power modules are required, depending on RPS or EPS application (see combinations in "Number of APS1000W" table)
- In RPS mode with only one APS1000W power module, RPS4000 can protect up to four (4) non-PoE or PoE M4100 series switches
- In case of a general switches power feed failure, powering all four switches simultaneously for 12V DC system power
- RPS4000 takes over and delivers adequate power without any service interruption (continuous monitoring)
- When the switch internal power is restored, the RPS4000 stops supplying power to the switch automatically, again without any service interruption
- In RPS mode with multiple APS1000W power module combinations, RPS4000 can protect up to four (4) PoE M4100 series switches
- In case of a general switches power feed failure, powering all four switches simultaneously (12V DC system power and -56V DC PoE)

- Same RPS functionality as with non-PoE switches including PoE power budget protection
- In EPS mode with multiple APS1000W power module combinations, RPS4000 allows for various PoE 802.3af and 802.3at "full power" applications
- Supports M4100-50-POE, M4100-26G-POE; M4100-24G-POE+ and M4100-50G-POE+
- Superseding switches main PSU for PoE budget and switch powering
- Delivering -56V DC for PoE power and 12V for switch power
- Switch main PSU system acts as built-in RPS for both switch power and PoE budget protection
- In EPS mode, power slots can be organized into groups of two (Group 1 and Group 2) allowing for APS1000W power modules bridging
- Two APS1000W power modules can be bridged and deliver 1,440W PoE budget to one 48-port switch M4100-50G-POE+
- · Power slots can be configured for RPS or EPS mode
- All four power slots can be combined together with only one APS1000W power module for four (4) 12V switches RPS application
- Power slots can be utilized in one-to-one mode for PoE switches RPS applications
- Power slots can be bridged two by two for PoE switches EPS applications

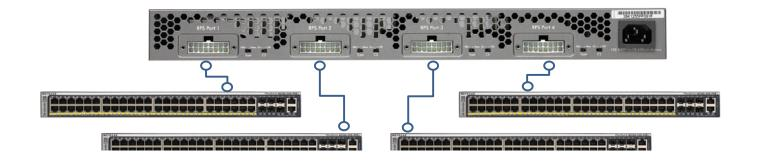
ProSAFE® Intelligent Edge Managed Switches

Data Sheet

M4100 series

Accessories

Number of APS1000W	1 POWER MODULE	2 POWER MODULES	3 POWER MODULES	4 POWER MODULES
RPS mode	Up to 4 switches	2 switches (PoE versions)	3 switches (PoE versions)	4 switches (PoE versions)
(Redundant Power Supply)	(non-PoE versions) M4100-26G or	M4100-26-POE or M4100-50-POE	M4100-26-POE or M4100- 50-POE	M4100-26-POE or M4100-50-POE
	M4100-50G or M4100-12GF	M4100-12GF when PoE+ ports are used	M4100-12GF when PoE+ ports are used	M4100-12GF when PoE+ ports are used
	Complete protection 12V system power	M4100-26G-POE or M4100-12G-POE+	M4100-26G-POE or M4100-12G-POE+	M4100-26G-POE or M4100-12G-POE+
	Or: Up to 4 switches	M4100-24G-POE+ or M4100-50G-POE+	M4100-24G-POE+ or M4100-50G-POE+	M4100-24G-POE+ or M4100-50G-POE+
	(PoE versions) but only for 12V system power, not PoE	Complete protection	Complete protection	Complete protection
	M4100-26-POE or M4100-50-POE	12V system power and –56V PoE power	12V system power and -56V PoE power	12V system power and -56V PoE power
	M4100-12GF when PoE+ ports are used			
	M4100-26G-POE or M4100-12G-POE+			
	M4100-24G-POE+ or M4100-50G-POE+			
EPS mode (External Power Supply)	720W PoE budget available (total) for up to 2 switches (PoE versions)	1,440W PoE budget available (total) for up to 4 switches (PoE versions)	2,160W PoE budget available (total) for up to 4 switches (PoE versions)	2,880W PoE budget available (total) for up to 4 switches (PoE versions)
	M4100-50-POE or M4100-26G-POE	M4100-50-POE or M4100-26G-POE	M4100-50-POE or M4100-26G-POE	M4100-50-POE or M4100-26G-POE
	M4100-24G-POE+ or M4100-50G-POE+	M4100-24G-POE+ or M4100-50G-POE+	M4100-24G-POE+ or M4100-50G-POE+	M4100-24G-POE+ or M4100-50G-POE+
Example for PoE applications:	One M4100-50-POE providing 720W	Two M4100-50-POE providing 720W each	Three M4100-50-POE providing 720W each	Four M4100-50-POE providing 720W each
(802.3af full power)	46 ports full power 802.3af PoE	96 ports full power 802.3af PoE	138 ports full power 802.3af PoE	192 ports full power 802.3af PoE
Example for PoE+ applications:	One M4100-24G-POE+ providing 720W	One M4100-50G-POE+ providing 1,440W	One M4100-24G-POE+ providing 720W	Two M4100-50G-POE+ providing 1,440W each
(802.3at full power)	24 ports full power 802.3at PoE+	48 ports full power 802.3at PoE+	One M4100-50G-POE+ providing 1,440W	96 ports full power 802.3at PoE+
			72 ports full power 802.3at PoE+	



ProSAFE® Intelligent Edge Managed Switches

Data Sheet

M4100 series

Accessories

APS1000W Power Module for RPS4000

Ordering information

- Americas, Europe: APS1000W-100NES
- · Asia Pacific: APS1000W-100AJS
- · Warranty: 5 years



Capacity:

- 110V-240V AC power input
- Up to 960W DC 12V output power for up to 4 switches (RPS)
- Up to 720W DC -56V PoE budget output power for up to 2 PoE switches (EPS)



Inserting one APS1000W in RPS4000 power slot #1 (front view)

RPS4000 equipped with 4 APS1000W power modules (front view)

RPS5412 RPS unit for 1 switch by Optimal Power®

Ordering information

- · Americas: RPS5412-100NAS
- Europe: RPS5412-100EUS
- · Asia Pacific: RPS5412-100AJS
- · Warranty: 3 years



- Optimal Power® RPS unit certified by NETGEAR for M4100 series
- · Includes the RPS cable for the switch RPS connector
- Provides seemless "one-to-one" redundant power to the Switch
- 56V DC power limited to 308W (maximum PoE budget)

420-10043-01 Rack mount kit for M4100 series desktop versions

Ordering information

- · Worldwide: 420-10043-01
- · Warranty: 5 years



- · M4100 series desktop switches come with wall mount kit only
- This optional rack mount kit contains two brackets for standard 19" rack mount
- · Compatible with:

- M4100-D10-POE (FSM5210P)

- M4100-D12G (GSM5212)

- M4100-D12G-POE+ (GSM5212P)

ProSAFE® Intelligent Edge Managed Switches

Data Sheet

M4100 series

Accessories

GBIC SFP Optics for M4100 series

ORDERING INFORMATION WORLDWIDE: SEE TABLE BELOW	Multimode F	Single mode Fiber (SMF)	
WARRANTY: 5 YEARS	OM1 or OM2 62.5/125μm	ΟΜ3 50/125μm	9/125µm
Gigabit SFP	AGM731F 1000Base-SX short range multimode	AGM731F 1000Base-SX short range	AGM732F 1000Base-LX long range single mode
Fits into M4100 series SFP interfaces (front)	LC duplex connector up to 275m (902 ft) AGM731F (1 unit)	multimode LC duplex connector up to 550m (1,804 ft) AGM731F (1 unit)	LC duplex connector up to 10km (6.2 miles) AGM732F (1 unit)
Fast Ethernet SFP • Fits into M4100 series SFP interfaces (front)	AFM735 100Base-FX IEEE 802.3 LC duplex connector up to 2km (1.24 miles) AFM735-10000S (1 unit)	AFM735 100Base-FX IEEE 802.3 LC duplex connector up to 2km (1.24 miles) AFM735-10000S (1 unit)	

ProSAFE® Intelligent Edge Managed Switches

Data Sheet

M4100 series

Technical Specifications

- Requirements based on 10.x software release
- Layer 2+ package includes Layer 3 static routing





Model Name	Description	Model number
M4100-D10 POE	Desktop 8 ports Fast Ethernet PoE 802.3af, Layer 2+ software package	FSM5210P
M4100-26-POE	24 ports Fast Ethernet PoE 802.3af, Layer 2+ software package	FSM7226P
M4100-50-POE	48 ports Fast Ethernet PoE 802.3af, Layer 2+ software package	FSM7250P
M4100-D12G	Desktop 12 ports Gigabit, Layer 2+ software package	GSM5212
M4100-D12G-P0E+	Desktop 12 ports Gigabit PoE+ 802.3at, Layer 2+ software package	GSM5212P v1h2
M4100-12GF	12 ports Gigabit Fiber, Layer 2+ software package	GSM7212F v1h2
M4100-12G-POE+	12 ports Gigabit PoE+ 802.3at, Layer 2+ software package	GSM7212P v1h2
M4100-26G	26 ports Gigabit, Layer 2+ software package	GSM7224 v2h2
M4100-50G	50 ports Gigabit, Layer 2+ software package	GSM7248 v2h2
M4100-26G-POE	24 ports Gigabit PoE 802.3af, Layer 2+ software package	GSM7226LP
M4100-24G-POE+	24 ports Gigabit PoE+ 802.3at, Layer 2+ software package	GSM7224P v1h2
M4100-50G-POE+	48 ports Gigabit PoE+ 802.3at, Layer 2+ software package	GSM7248P

TECHNICAL SPECIFICATIONS					
PHYSICAL INTERFACES					
Front	Auto-sensing RJ45 10/100	Auto-sensing RJ45 10/100/1000	Auto-sensing SFP ports 100/1000Base-X	Console port (selectable)	Storage Port
M4100-D10-POE	8	2	2 (shared)	-	
M4100-26-POE	24	2	2 (shared)	-	
M4100-50-POE	48	2	2 (shared)	-	
M4100-D12G	-	12	2 (shared)	-	
M4100-D12G-POE+	-	12	4 (shared)	Mini-USB	
M4100-12GF	-	12	12 (shared)	Mini-USB	1 x USB
M4100-12G-POE+	-	12	4 (shared)	Mini-USB	Firmware, Configuration Files
M4100-26G	-	26	4 (shared)	-	Files
M4100-50G	-	50	4 (shared)	-	
M4100-26G-POE	-	26	4 (shared)	-	
M4100-24G-POE+	-	24	4 (shared)	Mini-USB	
M4100-50G-POE+	-	50	4 (shared)	-	

M4100-12GF

M4100-26G

M4100-50G

M4100-26G-POE

M4100-24G-POE+

M4100-50G-POE+

M4100-12G-POE+

ProSAFE® Intelligent Edge Managed Switches

Data Sheet

Rear	Power Supply	RPS/EPS connector	Console port (selectable)	Physical security
M4100-D10-POE	External	-	Serial RS232 DB9, Mini-USB	
M4100-26-POE	Fixed, internal	1	Serial RS232 DB9, Mini-USB	
M4100-50-POE	Fixed, internal	1	Serial RS232 DB9, Mini-USB	
M4100-D12G	External	-	Serial RS232 DB9, Mini-USB	
M4100-D12G-P0E+	Fixed, internal	-	Serial RS232 DB9	
M4100-12GF	Fixed, internal	1	Serial RS232 DB9	
M4100-12G-POE+	Fixed, internal	1	Serial RS232 DB9	1 Kensington Lock Slo
M4100-26G	Fixed, internal	1	Serial RS232 DB9, Mini-USB	
M4100-50G	Fixed, internal	1	Serial RS232 DB9, Mini-USB	
M4100-26G-POE	Fixed, internal	1	Serial RS232 DB9, Mini-USB	
M4100-24G-POE+	Fixed, internal	1	Serial RS232 DB9	
M4100-50G-POE+	Fixed, internal	1	Serial RS232 DB9, Mini-USB	
Total Port Count	Fast Ethernet	Gigabit		
M4100-D10-P0E	8 ports total	2 ports total		
M4100-26-POE	24 ports total	2 ports total		
M4100-50-POE	48 ports total	2 ports total		
M4100-D12G	-	12 ports total		
M4100-D12G-P0E+	-	12 ports total		

12 ports total

12 ports total

26 ports total

50 ports total

26 ports total

24 ports total

50 ports total

ProSAFE® Intelligent Edge Managed Switches

Data Sheet

Power over Ethernet						
PSE Capacity	PoE ports 802.3af	PoE+ ports 802.3at	Internal PoE budget	PoE budget with EPS		
M4100-D10-POE	8	-	66W	-		
M4100-26-POE	24	-	380W	-		
M4100-50-POE	48	-	380W	740W with EPS (RPS4000)		
M4100-D12G-POE+	-	10	120W when AC power	-		
M4100-12GF	-	4	150W	-		
M4100-12G-POE+	-	12	380W	-		
M4100-26G-POE	24	-	192W	380W with EPS (RPS4000)		
M4100-24G-POE+	-	24	380W	720W with EPS (RPS4000)		
M4100-50G-POE+	-	48	380W	1,440W with EPS (RPS4000)		
PD Capacity	Powere	d by PoE+	PoE "Passthrough" Technology			
M4100-D12G	Yes with one link Po	DE+ 30W (PD Port 1)				
M4100-D12G-POE+	Yes with one link Po	DE+ 30W (PD Port 1)	Yes when second link	k PoE+ 30W (PD Port 2): 25W PoE budget can be redistributed by Port 3-12		
Features Support						
IEEE 802.3af (up to 15.4W per port)	\	es (M4100-D10-POE ; M	4100-26-POE ; M4100-	50-POE ; M4100-26G-POE)		
IEEE 802.3at (up to 30W per port)	Yes (M4100-I	D12G-POE+ ; M4100-120	GF; M4100-12G-POE+;	M4100-24G-POE+ ; M4100-50G-POE+)		
IEEE 802.3at Layer 2 (LLDP) method	Yes (M4100-I	D12G-POE+ ; M4100-120	GF; M4100-12G-POE+;	M4100-24G-POE+ ; M4100-50G-POE+)		
IEEE 802.3at 2-event classification	Yes (M4100-I	D12G-POE+ ; M4100-120	GF; M4100-12G-POE+;	M4100-24G-POE+ ; M4100-50G-POE+)		
PoE timer / schedule (week, days, hours)	Yes fo	or all 802.3af and 802.3at	models	Convenient for Wireless Access Points schedules		
Processor/Memory	'					
Processor (CPU)	Bro	adcom BCM53003 @ 600				
System memory (RAM)		128 MB				
Code storage (flash)	32 MB Dual firmware image, dual conf					
Packet Buffer Memory						
All models		12 Mb		Dynamically shared across only used ports		

ProSAFE® Intelligent Edge Managed Switches

Data Sheet

Performance Summary					
Switching fabric					
M4100-D10-POE	5.6 Gbps				
M4100-26-POE	8.8 Gbps				
M4100-50-POE	13.6 Gbps				
M4100-D12G	24 Gbps				
M4100-D12G-POE+	24 Gbps				
M4100-12GF	24 Gbps	Line-rate (non blocking fabric)			
M4100-12G-POE+	24 Gbps				
M4100-26G	52 Gbps				
M4100-50G	100 Gbps				
M4100-26G-POE	52 Gbps				
M4100-24G-POE+	48 Gbps				
M4100-50G-POE+	100 Gbps				
Throughput					
M4100-D10-POE	4.167 Mpps				
M4100-26-POE	6.548 Mpps				
M4100-50-POE	10.119 Mpps				
M4100-D12G	17.857 Mpps				
M4100-D12G-P0E+	17.857 Mpps				
M4100-12GF	17.857 Mpps	High Performance Layer 2 switching / Layer :			
M4100-12G-POE+	17.857 Mpps	routing in hardware			
M4100-26G	38.690 Mpps				
M4100-50G	74.405 Mpps				
M4100-26G-POE	38.690 Mpps				
M4100-24G-POE+	35.714 Mpps				
M4100-50G-POE+	74.405 Mpps				
Green Ethernet					
Energy Efficient Ethernet (EEE)	IEEE 802.3az Energy Efficient Ethernet Tas (M4100-D12G; M4100-26G; M4100-50G; M4100-				
Energy Detect Mode	Unused ports automatic power off (M4100-D10-POE; M4100-26-POE; M4100-50-POE; M4100-D12G-POE+; M4100-12GF; M4100-12G-POE+; M4100-24G-POE+)				
Other Metrics					
Forwarding mode	Store-and-forward				

ProSAFE® Intelligent Edge Managed Switches

Data Sheet

		M4 TOO Series	
Latency (64-byte frames, 100 Mbps, Copper)	<10.194 μs		
Latency (64-byte frames, 1 Gbps, Copper)	<3.91 μs		
Addressing	48-bit MAC address		
Address database size	16,000 MAC addresses		
Number of VLANs	1,024 VLANs (802.1Q) simultar	neously	
Number of multicast groups filtered (IGMP)	1K		
Number of Link Aggregation Groups (LAGs - 802.3ad)	12 LAGs with up to 8 ports per	group	
Number of hardware queues for QoS	8 queues		
Number of static routes (IPv4)	64		
Number of IP interfaces (port or VLAN)	64		
Jumbo frame support	up to 9K packet size		
Acoustic noise (ANSI-S10.12) @ 25	°C ambient (77 °F)		
M4100-D10-POE	O dB (fanless)		
M4100-26-POE	<37.3 dB		
M4100-50-POE	<38.9 dB		
M4100-D12G	O dB (fanless)		
M4100-D12G-POE+	<19.8 dB below typical acoustic office ambient		
M4100-12GF	<30 dB		
M4100-12G-POE+	<35.8 dB	Fan speed control	
M4100-26G	<35.6 dB		
M4100-50G	<37.2dB		
M4100-26G-POE	<36.6 dB		
M4100-24G-POE+	<33.8 dB		
M4100-50G-POE+	<47.7 dB		
Heat Dissipation (BTU) (Maximum)			
M4100-D10-POE	298 Btu/hr		
M4100-26-POE	1,558 Btu/hr		
M4100-50-POE	1,661 Btu/hr		
M4100-D12G	64 Btu/hr		
M4100-D12G-POE+	569 Btu/hr		
M4100-12GF	548 Btu/hr		
M4100-12G-POE+	1,543 Btu/hr		
M4100-26G	108 Btu/hr		

ProSAFE® Intelligent Edge Managed Switches

Data Sheet

M4100-50G	169 Btu/hr		
M4100-26G-POE	932 Btu/hr		
M4100-24G-POE+	1,820 Btu/hr		
M4100-50G-POE+	1,1	896 Btu/hr	
Mean Time Between Failures (MTBF)	@ 25 °C ambient (77 °F)	@ 55 °C ambient (131 °F)	
M4100-D10-POE	579,985 hours (~66.2 years)	102,891 hours (~11.7 years)	
M4100-26-POE	242,281 hours (~27.7 years)	75,395 hours (~8.6 years)	
M4100-50-POE	163,019 hours (~18.6 years)	49,668 hours (~5.7 years)	
M4100-D12G	214,142 hours (~24.4 years)	67,633 hours (~7.7 years)	
M4100-D12G-POE+	766,618 hours (~87.5 years)	99,094 hours (~11.3 years)	
M4100-12GF	670,956 hours (~76.6 years)	190,562 hours (~21.8 years)	
M4100-12G-POE+	422,436 hours (~48.2 years)	108,016 hours (~12.3 years)	
M4100-26G	702,785 hours (~80.2 years)	197,792 hours (~22.6 years)	
M4100-50G	489,311 hours (~55.9 years)	152,639 hours (~17.4 years)	
M4100-26G-POE	437,199 hours (~49.9 years)	117,763 hours (~13.4 years)	
M4100-24G-POE+	394,619 hours (~45.0 years)	106,405 hours (~12.1 years)	
M4100-50G-POE+	239,298 hours (~27.3 years)	65,978 hours (~7.5 years)	
L2 Services - VLANs			
IEEE 802.1Q VLAN Tagging	Yes	Up to 1,024 VLANs - 802.1Q Tagging	
Protocol Based VLANs IP subnet ARP IPX	Yes Yes Yes Yes		
Subnet based VLANs	Yes		
MAC based VLANs	Yes		
Voice VLAN	Yes		
Private Edge VLAN	Yes		
Private VLAN	Yes		
IEEE 802.1x Guest VLAN RADIUS based VLAN assignment via .1x RADIUS based Filter ID assignment via .1x MAC-based .1x Unauthenticated VLAN	Yes Yes Yes Yes Yes Yes	IP phones and PCs can authenticate on the same port but under different VLAN assignment policies	
Double VLAN Tagging (QoQ) Enabling dvlan-tunnel makes interface Global ethertype (TPID) Interface ethertype (TPID) Customer ID using PVID	Yes Yes Yes Yes Yes		

ProSAFE® Intelligent Edge Managed Switches

Data Sheet

GARP with GVRP/GMRP	Yes	Automatic registration for membership in VLANs or in multicast groups
MVR (Multicast VLAN registration)	Yes	
L2 Services - Availability		
IEEE 802.3ad – LAGs LACP Static LAGs	Yes Yes Yes	Up to 12 LAGs and up to 8 physical ports per LAG
LAG Hashing	Yes	
Storm Control	Yes	
IEEE 802.3x (Full Duplex and flow control) Per port Flow Control	Yes Yes	Asymmetric and Symmetric Flow Control
IEEE 802.1D Spanning Tree Protocol	Yes	
IEEE 802.1w Rapid Spanning Tree	Yes	
IEEE 802.1s Multiple Spanning Tree	Yes	
STP Loop Guard	Yes	
STP Root Guard	Yes	
BPDU Guard	Yes	
L2 Services - Multicast Filtering		,
IGMPv2 Snooping Support	Yes	
IGMPv3 Snooping Support	Yes	
MLDv1 Snooping Support	Yes	
MLDv2 Snooping Support	Yes	
Expedited Leave function	Yes	
Static L2 Multicast Filtering	Yes	
IGMP Snooping Enable IGMP Snooping per VLAN Snooping Querier	Yes	
MLD Querier	Yes	
Multicast VLAN registration (MVR)	Yes	
L3 Services - DHCP		
DHCP IPv4 / DHCP IPv6 Client	Yes	
DHCP IPv4 Server	Yes	
DHCP Snooping IPv4	Yes	
DHCP Relay IPv4	Yes	
DHCP BootP IPv4	Yes	

ProSAFE® Intelligent Edge Managed Switches

Data Sheet

		M4100 Series
Auto Install (DHCP options 66, 67, 150)	Yes	
L3 Services - IPv4 Routing		
Static Routing	Yes	
Port Based Routing	Yes	
VLAN Routing 802.3ad (LAG) for router ports	Yes Yes	
IP Helper Max IP Helper entries	Yes 512	
IP Source Guard	Yes	
ECMP	Yes	
Proxy ARP	Yes	
Multinetting	Yes	
ICMP redirect detection in hardware	Yes	
DNSv4	Yes	
Network Monitoring and Discovery Services		
ISDP (Industry Standard Discovery Protocol)	Yes	inter-operates with devices running CDP
802.1ab LLDP	Yes	
802.1ab LLDP - MED	Yes	
SNMP	V1, V2, V3	
RMON 1,2,3,9	Yes	
sFlow	Yes	
Security		
Network Storm Protection, DoS		
Broadcast, Unicast, Multicast DoS Protection Denial of Service Protection (control plane) Denial of Service Protection (data plane)	Yes Yes Yes	Switch CPU protection Switch Traffic protection
DoS attacks	SIPDIP UDPPORT SMACDMAC TCPFLAGSEQ L4PORT FIRSTFRAG TCPOFFSET ICMPV4 TCPFRAG TCPSYN ICMPV6 TCPFLAG TCPSYNFIN ICMPFRAG TCPPORT TCPFINURGPSH	
ICMP throttling	Yes	Restrict ICMP, PING traffic for ICMP-based DoS attacks
Management		
Radius accounting	Yes	RFC 2565 and RFC 2866
TACACS+	Yes	

ProSAFE® Intelligent Edge Managed Switches

Data Sheet

		W4100 Serie
Network Traffic		
Access Control Lists (ACLs)	L2 / L3 / L4	MAC, IPv4, IPv6, TCP, UDP
Protocol-based ACLs	Yes	
ACL over VLANs	Yes	
Dynamic ACLs	Yes	
IEEE 802.1x Radius Port Access Authentication	Yes	Up to 48 clients (802.1x) per port are supporte including the authentication of the users domai
802.1x MAB Address Authentication Bypass (MAB)	Yes	Supplemental authentication mechanism for nor 802.1x devices, based on their MAC address on
Port Security	Yes	
IP Source Guard	Yes	
DHCP Snooping	Yes	
Dynamic ARP Inspection	Yes	
MAC Filtering	Yes	
Port MAC Locking	Yes	
Private Edge VLAN	Yes	A protected port doesn't forward any traffic (unicast, multicast, or broadcast) to any other protected port - same switch
Private VLANs	Yes	Scales Private Edge VLANs by providing Layer 2 isolation between ports accross switches in sam Layer 2 network
Quality of Service (QoS) - Summary		
Access Lists	Yes	
L2 MAC, L3 IP and L4 Port ACLs	Yes	
Ingress	Yes	
802.3ad (LAG) for ACL assignment	Yes	
Binding ACLs to VLANs	Yes	
ACL Logging	Yes	
Support for IPv6 fields	Yes	
DiffServ QoS	Yes	
Edge Node applicability		
3 3	Yes	
Interior Node applicability	Yes	
802.3ad (LAG) for service interface	Yes	
Support for IPv6 fields	Yes	
Ingress	Yes	
IEEE 802.1p COS	Yes	
802.3ad (LAG) for COS configuration	Yes	
WRED (Weighted Deficit Round Robin)	Yes	
Strict Priority queue technology	Yes	
Auto-VoIP	Yes, based on protocols (SIP, H323 and SCCP) or on OUI bytes (default database and user-based OUIs) in the phone source MAC address	
QoS - ACL Feature Support		I
ACL Support (include L3 IP and L4 TCP/UDP)	Yes	
MAC ACL Support	Yes	

ProSAFE® Intelligent Edge Managed Switches

Data Sheet

		M4100 Series
IP Rule Match Fields		
Dest IP	Inbound	
Dest IPv6 IP	Inbound	
Dest L4 Port	Inbound	
Every Packet	Inbound	
IP DSCP	Inbound	
IP Precedence	Inbound	
IP TOS	Inbound	
Protocol	Inbound	
Source IP (for Mask support see below)	Inbound	
Source IPv6 IP	Inbound	
L3 IPv6 Flow Label	Inbound	
Source L4 Port	Inbound	
Supports Masking	Inbound	
·		
MAC Rule Match Fields		
COS	Inbound	
Dest MAC	Inbound	
Dest MAC Mask	Inbound	
Ethertype	Inbound	
Source MAC	Inbound	
Source MAC Mask	Inbound	
VLAN ID	Inbound	
VLAN ID2 (Secondary VLAN)	Yes	
Rules attributes		
Assign Queue	Inbound	
Logging deny rules	Inbound	
Mirror (to supported interface types only)	Inbound	
Redirect (to supported interface types only)	Inbound	
Interface		
Inbound direction	Yes	
Supports LAG interfaces	Yes	
Multiple ACLs per interface, inbound	Yes	
	Yes	
Mixed-type ACLs per interface, inbound	Yes	
Mixed L2/IPv4 ACLs per interface, inbound	res	
QoS - DiffServ Feature Support		
DiffServ Supported	Yes	
Class Type		
All	Yes	
7 111	1C3	

ProSAFE® Intelligent Edge Managed Switches

Data Sheet

		Willow Series
Class Match Criteria		
COS	Inbound	
Dest IP (for Mask support see below)	Inbound	
Dest IPv6 IP	Inbound	
Dest L4 Port	Inbound	
Dest MAC (for Mask support see below)	Inbound	
Ethertype	Inbound	
Every Packet	Inbound	
IP DSCP	Inbound	
IP Precedence	Inbound	
IP TOS (for Mask support see below)	Inbound	
Protocol	Inbound	
Reference Class	Inbound	
Source IP (for Mask support see below)	Inbound	
Source IPv6 IP	Inbound	
L3 IPv6 Flow Label	Inbound	
Source L4 Port	Inbound	
Source MAC (for Mask support see below)	Inbound	
VLAN ID (Source VID)	Inbound	
Supports Masking	Inbound	
Policy Attributes Inbound		
Assign Queue	Inbound	
Drop	Yes	
Mark COS	Yes	
Mark IP DSCP	Yes	
Mark IP Precedence	Yes	
Mirror (to supported interface types only)	Inbound	
Police Simple	Yes	
Police Color Aware Mode	Yes	
Service Interface		
Inbound Slot.Port configurable	Yes	
Inbound 'All' Ports configurable	Yes	
Supports LAG interfaces	Yes	
Mixed L2/IPv4 match criteria, inbound	Yes	
PHB Support		
EF	Yes	
AF4x	Yes	
AF3x	Yes	
AF2x	Yes	
AF1x	Yes	
CS	Yes	
Statistics Policy Instance		
Offered	packets	
Discarded	packets	
QoS - COS Feature Support	'	
COS Support	Yes	
Supports LAG interfaces	Yes	
Supports LAG interfaces COS Mapping Config	Yes Yes	

ProSAFE® Intelligent Edge Managed Switches

Data Sheet

					M4 TOO Series
COS Queue Config Queue Parms configurable per-interface Drop Parms configurable per-interface Interface Traffic Shaping (for whole egress interface) Minimum Bandwidth Weighted Deficit Round Robin (WDRR) Support Maximum Queue Weight WRED Support		Yes Yes Yes Yes Yes 127 Yes			
IEEE Network Protocols					
IEEE 802.3 Ethernet		gy Efficient Ethernet models)	IEEE 802.1s Multiple	Spanning Tree (MSTP)	IEEE 802.1v Protocol-based VLAN
IEEE 802.3u 100BASE-T	IEEE 802.3ad	Trunking (LACP)	IEEE 802.1w Rapid	Spanning Tree (RSTP)	IEEE 802.1p Quality of Service
IEEE 802.3ab 1000BASE-T		with ANSI/TIA-1057 P-MED)	IEEE 802.1X Radius	network access control	IEEE 802.3x Flow control
IEEE 802.3z Gigabit Ethernet 1000BASE-SX/LX	IEEE 802.1D Sp	anning Tree (STP)	IEEE 802.1Q	VLAN tagging	IEEE 802.3af/IEEE 802.3at
IETF RFC Standards and MIBs					
System Facilities					
RFC 768 – UDP			RFC 2131 – DI	HCP Client/Server	
RFC 783 – TFTP		RFC 2132 – DHCP options & BOOTP vendor extensions			
RFC 791 – IP		RFC 2030 – Simple Network Time Protocol (SNTP) Version 4 for IPv4, IPv6 and OSI			
RFC 792 – ICMP		RFC 2865 – RADIUS Client (both Switch and Management access)			
RFC 793 – TCP			RFC 2866 – R	ADIUS Accounting	
RFC 826 – Ethernet ARP		Rf	FC 2868 – RADIUS Attribu	ites for Tunnel Protocol sup	port
RFC 894 – Transmission of IP datagrams over Ether	net networks		RFC 2869 – R	ADIUS Extensions	
RFC 896 – Congestion control in IP/TCP Networks		RFC2869bis – RADIUS Support for Extensible Authentication Protocol (EAP)			
RFC 951 – BOOTP		RFC 3164 – The BSD Syslog Protocol			
RFC 1321 – Message-digest algorithm		RFC 3580 – 802.1X RADIUS usage guidelines (VLAN assignment via RADIUS, dynamic VLAN)		DILIC dynamic VI AND	
RFC 1534 – Interoperation between BOOTP and DF	ICP	RFC 3360 - 602.1	i x KADIOS usage guideiirie:	s (VEAN assignment via KA	DIOS, dynamic VLAN)
Switching MIB					
RFC 1213 – MIB-II		RFC 2620 – RADIUS Accounting MIB			
RFC 1493 – Bridge MIB		RFC 2737 – Entity MIB version 2			
RFC 1643 – Ethernet-like MIB		RFC 2819 – RMON Groups 1,2,3 & 9			
RFC 2233 – The Interfaces Group MIB using SMI v2		IEEE 802.1X MIB (IEEE 802.1-PAE-MIB 2004 Revision)		on)	
RFC 2674 – VLAN MIB		IEEE 802.1AB – LLDP MIB			
RFC 2613 – SMON MIB		ANSI/TIA 1057 – LLDP-MED MIB			
RFC 2618 – RADIUS Authentication Client MIB		Private Enterprise MIBs supporting switching features			

ProSAFE® Intelligent Edge Managed Switches

Data Sheet

IPv4 Routing		
RFC 1027 – Using ARP to implement transparent subnet Gateways (Proxy ARP)	RFC 2131 – DHCP relay	
RFC 1256 – ICMP Router Discovery Messages	RFC 3046 – DHCP Relay Agent Information option	
RFC 1812 – Requirements for IP Version 4 routers	VLAN routing	
IPv4 Routing MIB		
RFC 2096 – IP Forwarding Table MIB	Private enterprise MIB supporting routing features	
Multicast		
RFC 1112 – Host extensions for IP Multicasting	RFC 2710 – Multicast Listener Discovery (MLD) for IPv6	
RFC 2236 – Internet Group Management Protocol, Version 2	RFC 3376 – Internet Group Management Protocol, Version 3	
RFC 2365 – Administratively Scoped IP Multicast	RFC 3810 – Multicast Listener Discovery Version 2 (MLDv2) for IPv6	
Multicast MIB		
Draft-ietf-magma-mgmd-mib-05 Multicast Group Membership Discovery MIB	Private Enterprise MIB supporting Multicast features	
IPv6 Routing		
RFC 1981 – Path MTU for IPv6	RFC 3484 – Default Address Selection for IPv6	
RFC 2460 – IPv6 Protocol specification	RFC 3493 – Basic Socket Interface for IPv6	
RFC 2461 – Neighbor Discovery	RFC 3542 – Advanced Sockets API for IPv6	
RFC 2462 – Stateless Auto Configuration	RFC 3587 – IPv6 Global Unicast Address Format	
RFC 2464 – IPv6 over Ethernet	RFC 3736 – Stateless DHCPv6	
IPv6 Routing MIB		
RFC 2465 – IPv6 MIB	RFC 2466 – ICMPv6 MIB	
QoS		
RFC 2474 – Definition of Differentiated Services Field (DS Field) in the IPv4 and IPv6 Headers	RFC 3260 – New Terminology and Clarifications for DiffServ	
RFC 2475 – An Architecture for Differentiated Services	RFC 3289 – Management Information Base for the Differentiated Services Architecture (read-only)	
RFC 2597 – Assured Forwarding PHB Group	Drivete MIDs for full and sourties of Different ACL and CoC foresting liter	
RFC 3246 – An Expedited Forwarding PHB (Per-Hop Behavior)	Private MIBs for full configuration of DiffServ, ACL and CoS functionality	
Management		
RFC 854 – Telnet	RFC 3412 – Message Processing & Dispatching	
RFC 855 – Telnet Option	RFC 3413 – SNMP Applications	
RFC 1155 – SMI v1	RFC 3414 – User-Based Security Model	
RFC 1157 – SNMP	RFC 3415 – View-based Access Control Model	
RFC 1212 – Concise MIB Definitions	RFC 3416 – Version 2 of SNMP Protocol Operations	
	<u> </u>	

ProSAFE® Intelligent Edge Managed Switches

Data Sheet

RFC 1867 – HTML/2.0 Forms with file upload exten	sions	RFC 3417 – Tr	ansport Mappings	
RFC 1901 – Community-based SNMP v2		RFC 3418 – Management Information Base (MIB) for the Simple Network Management Protocol (SNMP)		
RFC 1908 – Coexistence between SNMP v1 & SNM	P v2			
RFC 2068 – HTTP/1.1 protocol as updated by draft-ietf-http-v11-spec-rev-03		- RFC 2246 – The	and TLS 1.0 TLS Protocol, Version 1.0	
RFC 2271 – SNMP Framework MIB			– HTTP over TLS Lites for Transport Layer Security	
RFC 2295 – Transparent Content Negotiation				
RFC 2296 – Remote Variant Selection; RSVA/1.0 St Management "cookies" – draft-ietf-http-state-mgr				
RFC 2576 – Coexistence between SNMP v1, v2 and	v3	CCII.4	5 · · · 2 0	
RFC 2578 – SMI v2		- RFC 4253 – SSH	5 and 2.0 Transport Layer Protocol	
RFC 2579 – Textual Conventions for SMI v2			Authentication Protocol IH Connection Protocol	
RFC 2580 – Conformance statements for SMI v2			H Protocol Architecture iH Public Key File Format	
RFC 3410 – Introduction and Applicability Statemer Management Framework	RFC 3410 – Introduction and Applicability Statements for Internet Standard		Exchange for the SSH Transport Layer Protocol	
RFC 3411 – An Architecture for Describing SNMP N	lanagement Frameworks			
Management	,			
Password management		Yes		
Configurable Management VLAN		Yes		
Auto Install (BOOTP and DHCP options 66, 67, 150 and 55, 125)		Yes	Scalable deployment process (firmware, config)	
Admin access control via Radius and TACACS+		Yes	Policies, Enable	
Industry standard CLI (IS-CLI)		Yes	Command Line interface	
CLI commands logged to a Syslog server		Yes		
Web-based graphical user interface (GUI)		Yes	Fully functional GUI	
Telnet		Yes		
IPv6 management		Yes		
Dual Software (firmware) image		Yes	Allows non disruptive firmware upgrade process	
Dual Configuration file		Yes	Text-based (CLI commands) configuration file	
IS-CLI Scripting		Yes	Industry standard CLI commands scripts for automation	
Port descriptions		Yes		
SNTP client over UDP port 123		Yes	Provides synchronized network timestamp either in broadcast or unicast mode	
XMODEM		Yes		
SNMP v1/v2		Yes		
SNMP v3 with multiple IP addresses		Yes		

ProSAFE® Intelligent Edge Managed Switches

Data Sheet

RMON 1,2,3,9	Yes	
Max History entries	3 * (port count + LAG + 10)	
Max buckets per History entry	10	
Max Alarm entries Max Event entries	3 * (port count + LAG + 10)	
Max Event entries Max Log entries per Event entry	3 * (port count + LAG + 10) 10	
Port Mirroring Number of monitor sessions	Yes 1	
Tx/Rx	Yes	
Many to One Port Mirroring	Yes	
LAG supported as source ports	Yes	
Max source ports in a session	Total switch port count	
Flow based mirroring	Yes	
Cable Test utility	Yes	CLI, Web GUI
Traceroute feature	Yes	
Outbound Telnet	Yes	
SSH	v1 / v2	Secure Shell
SSH Session Configuration	Yes	
SSL/HTTPS and TLS v1.0 for web-based access	Yes	
File transfers (uploads, downloads)	TFTP / HTTP	
Secured protocols for file transfers	SCP / SFTP / HTTPS	
HTTP Max Sessions	16	
SSL/HTTPS Max Sessions	16	
HTTP Download (firmware)	Yes	
Syslog (RFC 3164)	Yes	
Persistent log supported	Yes	
User Admin Management		
User ID configuration	Yes	
Max number of configured users	6	
Support multiple READWRITE Users	Yes	
Max number of IAS users (internal user database)	100	
Authentication login lists	Yes	
Authentication Enable lists	Yes	
Authentication HTTP lists	Yes	
Authentication HTTPS lists	Yes	
Authentication Dot1x lists	Yes	
Accounting Exec lists	Yes	
Accounting Commands lists	Yes	

ProSAFE® Intelligent Edge Managed Switches

Data Sheet

		W14 100 Series
Login History	50	
M4100 series - Platform Constants		
Maximum number of remote Telnet connections	5	
Maximum number of remote SSH connections	5	
Number of MAC Addresses	16K	
Number of VLANs	1К	
VLAN ID Range	1 - 4093	
Number of 802.1p Traffic Classes	8 classes	
IEEE 802.1x Number of .1x clients per port	48	
Number of LAGs	12 LAGs with up to 8 ports per group	
Maximum multiple spanning tree instances	32	
MAC based VLANS Number supported	Yes 256	
Number of log messages buffered	200	
Static filter entries Unicast MAC and source port Multicast MAC and source port Multicast MAC and destination port (only)	20 20 256	
Subnet based VLANs Number supported	Yes 128	
Protocol Based VLANs Max number of groups Max protocols	Yes 128 16	
Maximum Multicast MAC Addresses entries	1K	
Jumbo Frame Support Max Size Supported	Yes 9k	
Number of DHCP snooping bindings	16K	
Number of DHCP snooping static entries	1024	
LLDP-MED number of remote nodes	48	
Port MAC Locking Dynamic addresses per port Static addresses per port	Yes 4096 48	
sFlow Number of samplers Number of pollers Number of receivers	32 52 8	
Radius Max Authentication servers Max Accounting servers	5 1	
Number of routing interfaces (including port/vlan)	64	

ProSAFE® Intelligent Edge Managed Switches

Data Sheet

		M4100 series
Number of static routes (v4)	64	
Routing Heap size	256K	
DHCP Server		
Max number of pools	16	
Total max leases	1024	
DNS Client		
Concurrent requests	16	
Name server entries	8	
Seach list entries	6	
Static host entries	64	
Cache entries	128	
Domain search list entries	32	
Number of Host Entries (ARP/NDP)		
IPv4 build	512	including 509 user configurable entries
Static v4 ARP Entries	16	3
Number of ECMP Next Hops per Route	1	
· ·		
ACL Limits	50	
Maximum Number of ACLs (any type)	509	
Maximum Number Configurable Rules per List Maximum ACL Rules per Interface and Direction	509	
(IPv4/L2)	309	
Maximum ACL Rules per Interface and Direction (IPv6)	509	
Maximum ACL Rules (system-wide)	4K	
Maximum ACL Logging Rules (system-wide)	32	
COS Device Characteristics		
Configurable Queues per Port	8 queues	
Configurable Drop Precedence Levels	3	
DiffServ Device Limits		
Number of Queues	8 queues	
Requires TLV to contain all policy instances combined	Yes	
Max Rules per Class	6	
Max Instances per Policy	28	
Max Attributes per Instance	3	
Max Service Interfaces	50 interfaces	
Max Table Entries		
Class Table	32	
Class Rule Table	192	
Policy Table Policy Instance Table	64 768	
Policy Attribute Table	2304	
Max Nested Class Chain Rule Count	12	
AutoVoIP number of voice calls	16	
	10	
LEDs		
Per port	Speed, Link, Activity, PoE	
Per device	Power, Fan, RPS or PD Mode, Max PoE	
Physical Specifications		
Dimensions (Width x Depth x Height)		
	328 x 169 x 43.2 mm (12.91 x 6.65 x 1.7 in)	

ProSAFE® Intelligent Edge Managed Switches

Data Sheet

		M4100 series
M4100-26-POE	440 x 257 x 43.2 mm (17.32 x 10.12 x 1.7 in)	
M4100-50-POE	440 x 310 x 43.2 mm (17.32 x 12.20 x 1.7 in)	
M4100-D12G	328 x 169 x 43.2 mm (12.91 x 6.65 x 1.7 in)	
M4100-D12G-P0E+	331 x 208 x 43.2 mm (13.03 x 8.19 x 1.7 in)	
M4100-12GF	440 x 257 x 43.2 mm (17.3 x 10.12 x 1.7 in)	
M4100-12G-POE+	440 x 257 x 43.2 mm (17.3 x 10.12 x 1.7 in)	
M4100-26G	440 x 257 x 43.2 mm (17.3 x 10.12 x 1.7 in)	
M4100-50G	440 x 257 x 43.2 mm (17.3 x 10.12 x 1.7 in)	
M4100-26G-POE	440 x 257 x 43.2 mm (17.3 x 10.12 x 1.7 in)	
M4100-24G-POE+	440 x 257 x 43.2 mm (17.3 x 10.12 x 1.7 in)	
M4100-50G-POE+	440 x 310 x 43.2 mm (17.32 x 12.20 x 1.7 in)	
Weight		
M4100-D10-POE	2.8 kg (6.1 lb)	
M4100-26-POE	4.13 kg (9.1 lb)	
M4100-50-POE	4.96 kg (10.9 lb)	
M4100-D12G	1.33 kg (2.9 lb)	
M4100-D12G-POE+	2.596 kg (5.73 lb)	
M4100-12GF	3.665 kg (8.08 lb)	
M4100-12G-POE+	4.021 kg (8.86 lb)	
M4100-26G	3.24 kg (7.1 lb)	
M4100-50G	3.63 kg (8.0 lb)	
M4100-26G-POE	3.79 kg (8.36 lb)	
M4100-24G-POE+	4.368 kg (9.63 lb)	
M4100-50G-POE+	4.96 kg (10.9lb)	
Power Consumption (all ports used, line-rate	traffic, max PoE)	
M4100-D10-POE	87.30W max	
M4100-26-POE	456.29W max	
M4100-50-POE	486.64W max	
M4100-D12G	18.80W max	
M4100-D12G-P0E+	166.60W max	
M4100-12GF	160.60W max	
M4100-12G-POE+	452W max	

ProSAFE® Intelligent Edge Managed Switches

Data Sheet

M4100-26G	31.60W max	
M4100-50G	49.50W max	
M4100-26G-POE	272.90W max	
M4100-24G-POE+	533W max	
M4100-50G-POE+	555.50W max	
Environmental Specifications		
Operating: Temperature Humidity Altitude	32° to 122°F (0° to 50°C) 90% maximum relative humidity, non-condensing 10,000 ft (3,000 m) maximum	
Storage: Temperature Humidity Altitude	– 4° to 158°F (–20° to 70°C) 95% maximum relative humidity, non-condensing 10,000 ft (3,000 m) maximum	
Electromagnetic Emissions and Immunity		
Certifications	CE mark, commercial FCC Part 15 Class A, VCCI Class A Class A EN 55022 (CISPR 22) Class A Class A C-Tick EN 50082-1 EN 55024	
Safety		
Certifications	CE mark, commercial CSA certified (CSA 22.2 #950) UL listed (UL 1950)/cUL IEC 950/EN 60950 CB CCC	
Package Content		
All models	ProSAFE® M4100 series switch Power cord Rubber footpads for tabletop installation Rubber caps for the SFP sockets Mini-USB console cable with one Mini B connector and one type A connector Resource CD with links to online documentation: USB drivers for the Mini-USB console; Switch MIB; ProSAFE M4100 Mc Switch Quick Installation Guide, ProSAFE M4100 Hardware Installation Guide; ProSAFE Managed Switch Command-Line In (CLI) User Manual; ProSAFE M4100 and M7100 Managed Switches Administration Manual Technical Documentation online repository: http://www.downloads.netgear.com/docs/m4100/enu/202-11161-0	
Rackmount models M4100-26-POE; M4100-50-POE M4100-12GF; M4100-12G-POE+; M4100-26G M4100-26G-POE; M4100-24G-POE+; M4100-	; M4100-50G	Rack-mounting kit
Desktop models M4100-D10-POE; M4100-D12G; M4100-D12G	P. POF.	Wall-mounting kit

ProSAFE® Intelligent Edge Managed Switches

Data Sheet

Desktop models M4100-D10-POE; M4100-D12G				oower adapter kit (set of magnets)	
Optional Modules and Accessories					
All models: AFM735 AGM731F AGM732F	100Base–FX SFP GBIC (Multir 1000Base–SX SFP GBIC (Multi 1000Base–LX SFP GBIC (Single	imode)	AFM735 AGN	ng SKU: i-10000S 1731F 1732F	
All rackmount models: RPS5412 RPS4000 APS1000W	External/Redundant Power Supply (up to four swi	Optimal Power® Redundant Power Supply (one switch - RPS mode only) External/Redundant Power Supply (up to four switches - RPS or EPS mode) Power Module for RPS4000		RPS5412-100NAS /-100EUS /-100AJS RPS4000-100NES /-100AJS APS1000W-100NES /-100AJS	
All desktop models: 420-10043-01	Rack mount kit for M4100 series des	sktop versions	420-10043-01		
Warranty and Support					
ProSAFE Lifetime Warranty†			Included	J, lifetime	
ProSupport Lifetime 24x7 Advanced Techn	nical Support*		Included, lifetime		
Next Business Day onsite hardware replacement support**		Included	Included, 3 years		
ProSupport Service Packs					
3-year Next Business Day hardware replace	ement contract				
≤ 26-port versions XPressHW, Category 2	PRRO332 service contract	M4100-D10-POE; M4100-26-POE; M4100-50-POE; M4100-D12 M4100-D12G-POE+; M4100-12GF; M4100-12G-POE+; M4100-2 M4100-26G-POE; M4100-24G-POE+			
≥ 50-port versions XPressHW, Category 3	PRR0333 service contract	M4100-50G; M4100-50G-POE+			
Packs Ordering Information					
M4100-D10-POE Americas, Europe Asia Pacific China	FSM5210 FSM5210	Desktop 8 ports Fast Ethernet PoE 802.3af, Layer 2+ software package FSM5210P-100NES FSM5210P-100AJS FSM5210P-100PRS			
M4100-26-POE Americas, Europe Asia Pacific China	FSM7226 FSM7226	24 ports Fast Ethernet PoE 802.3af, Layer 2+ software package FSM7226P -100NES FSM7226P -100AJS FSM7226P -100PRS			
M4100-50-POE Americas, Europe Asia Pacific China	FSM7250 FSM7250	48 ports Fast Ethernet PoE 802.3af, Layer 2+ software package FSM7250P-100NES FSM7250P-100AJS FSM7250P-100PRS			
M4100-D12G Americas, Europe Asia Pacific China	GSM521 GSM521	., Layer 2+ software packag 12-100NES 12-100AJS 12-100PRS	e		
M4100-D12G-POE+ Americas, Europe Asia Pacific China	GSM521	302.3at, Layer 2+ software 2P-100NES 2P-100AJS 2P-100PRS	package	V1H2 V1H2 V1H2	
M4100-12GF Americas, Europe Asia Pacific China	GSM721 GSM721	Layer 2+ software package 2F-100NES 2F-100AJS 2F-100PRS		V1H2 V1H2 V1H2	

ProSAFE® Intelligent Edge Managed Switches

Data Sheet

M4100 series

M4100-12G-POE+	12 ports Gigabit PoE+ 802.3at, Layer 2+ software package	
Americas, Europe	GSM7212P-100NES	V1H2
Asia Pacific	GSM7212P-100AJS	V1H2
China	GSM7212P-100PRS	V1H2
M4100-26G	26 ports Gigabit, Layer 2+ software package	
Americas	GSM7224-200NAS	V2H2
Europe	GSM7224-200EUS	V2H2
Asia Pacific	GSM7224-200AJS	V2H2
China	GSM7224-200PRS	V2H2
M4100-50G	50 ports Gigabit, Layer 2+ software package	
Americas	GSM7248-200NAS	V2H2
Europe	GSM7248-200EUS	V2H2
Asia Pacific	GSM7248-200AJS	V2H2
China	GSM7248-200PRS	V2H2
M4100-26G-POE	24 ports Gigabit PoE 802.3af, Layer 2+ software package	
Americas, Europe	GSM7226LP-100NES	
Asia Pacific	GSM7226LP-100AJS	
China	GSM7226LP-100PRS	
M4100-24G-POE+	24 ports Gigabit PoE+ 802.3at, Layer 2+ software package	
Americas, Europe	GSM7224P-100NES	V1H2
Asia Pacific	GSM7224P-100AJS	V1H2
vChina	GSM7224P-100PRS	V1H2
M4100-50G-POE+	48 ports Gigabit PoE+ 802.3at, Layer 2+ software package	
Americas, Europe	GSM7248P-100NES	
Asia Pacific	GSM7248P-100AJS	
China	GSM7248P-100PRS	

NETGEAR, the NETGEAR Logo, and ProSAFE are trademarks of NETGEAR, Inc. in the United States and/or other countries. Other brand names mentioned herein are for identification purposes only and may be trademarks of their respective holder(s). Information is subject to change without notice. © 2013 NETGEAR, Inc. All rights reserved.

[†] Lifetime warranty for product purchased after 05/01/2007. For product purchased before 05/01/2007, warranty is 5 years.

^{* 24}x7 Lifetime Advanced Technical Support includes Remote Diagnostics performed by our technical experts for prompt resolution of technical issues.

^{** 3-}year Next business day onsite hardware replacement support included: see http://onsite.netgear.com for coverage, availability and terms and conditions.